Omnis Managed Portfolio Service - Defensive

November 2021

Portfolio Objective

The Service is designed for an investor who is looking to minimise their exposure to risky assets for a short time frame.

• This might be someone who is looking to consolidate gains ahead of a specific objective or who is concerned about prevailing market conditions. As such, they will have a preference for outcomes that have a degree of certainty.

• While, they understand that the value of their investment could fall or rise, the level of these changes is likely to be lower than portfolios which invest more in risky assets (like global equities).

• They know that this is not a long-term holding for their investment as the value is likely to diminish in real terms over time.

The Service aims to improve total returns and actively manage short-term risks through increasing or decreasing holdings in asset classes and individual funds. These allocations are determined by the Openwork Wealth Services Limited investment team, which benefits from full transparency of the funds' underlying investments and is controlled through a strict governance framework.

Risk Range

The Openwork Partnership will risk-rate investors based on their answers to a number of questions and appropriate validation.

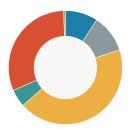
 $igodoldsymbol{O}$ Limited risk $igodoldsymbol{O}$ Cautious $igodoldsymbol{O}$ Balanced $igodoldsymbol{O}$ Adventurous $igodoldsymbol{O}$ Speculative

This portfolio is risk-rated as Limited Risk

(Note that it is not designed to be held as a medium to long-term investment.)

Launch Date	31 October 2019	
Yield		
The anticipated yield for this portfolio is	1.18%	
Annual Management Charge		
The annual management charge for this portfolio	o is 0.55%	
Ongoing Charges Figure		
The Ongoing Charges Figure for this portfolio is	0.61%	

Current Asset Allocation

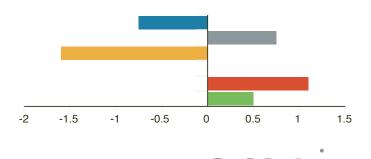


UK Equity	9.25%
International Equity	10.75%
Sterling Bonds	43.40%
Non-Sterling Bonds	5.00%
Alternative Strategies	31.10%
Cash	0.50%

Portfolio Holdings

Omnis UK All Companies Fund Franklin Templeton Investments	3.70%
Omnis Income & Growth Fund Jupiter Asset Management	5.00%
Omnis UK Smaller Companies Fund Franklin Templeton Investments	0.55%
Omnis US Equity Leaders Fund T.Rowe Price	3.11%
Omnis US Smaller Companies Fund T.Rowe Price	0.59%
Omnis European Equity Leaders Fund Fidelity International	1.39%
Omnis European Equity Opportunities Fund Barings	1.19%
Omnis Japanese Equity Fund Schroder Investment Management	3.74%
Omnis Asia Pacific (ex. Japan) Equity Fund Veritas Asset Management	0.73%
Omnis UK Gilt Fund Columbia Threadneedle Asset Management	31.20%
Omnis Sterling Corporate Bond Fund Columbia Threadneedle Asset Management	2.20%
Omnis Global Bond Fund Schroder Investment Management	5.00%
Omnis Strategic Bond Fund Fidelity International	10.00%
Omnis Diversified Returns Fund Fulcrum Asset Management	15.80%
Omnis Short-Dated Bond Fund AXA Investment Managers	7.95%
Omnis Absolute Return Bond Fund Hermes Investment Management	7.35%
Cash	0.50%

Overweight/underweight Position Relative to Strategic Asset Allocation



INVESTMENTS

Discrete Annual Performance (as at 31 October 2021)

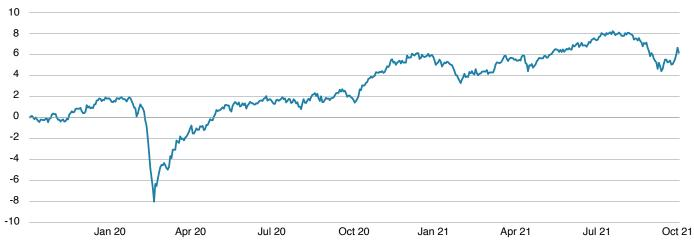
	31/10/2020 31/10/2021	5 5	31/10/2018 31/10/2019	U	31/10/2016 31/10/2017
Portfolio	4.72%	1.37%	-	-	-

The above figures show the indicative performance of the portfolio, which includes all asset allocation trades. Your individual performance will depend on the date of your investment.

When investing, it is always important to take a medium to long-term perspective. This is because shorter term periods can be much more volatile and deliver lower and sometimes negative returns, as illustrated by the rolling 12-month periods shown above.

Source: FE Analytics, total return bid-bid annualised (to 31 October 2021), after ongoing fund charges.

Performance Since Launch (%)



Source: Omnis internal model, data to 31 October 2021.

Cumulative Performance

	1 Month	3 Months	6 Months	Year to date
Portfolio	0.20%	-1.16%	0.72%	0.43%

	1 Year	3 Years	5 Years	Since launch
Portfolio	4.72%	-	-	6.15%

Source: FE Analytics, data to 31 October 2021.

RISK WARNINGS AND OTHER IMPORTANT INFORMATION: The Omnis Managed Portfolio Service is provided by Openwork Wealth Services Limited (OWSL), a member of the Openwork group of companies. Openwork Wealth Services Limited is registered in England and Wales under registration number 10266077. This document was issued by by Omnis Investment Limited. The Omnis Managed Investments ICVC and the Omnis Portfolio Investments ICVC are authorised Investment Companies with Variable Capital. The authorised corporate director of the Omnis Managed Investments ICVC and the Omnis Portfolio Investments ICVC and the Omnis Portfolio Investments ICVC is Omnis Investments Limited, registered in England and Wales under registration number 06582314. Omnis Investments Limited does not offer investment advice nor make recommendations regarding investments. Potential investors are particularly advised to read the specific risks and charges applicable to the Funds which are contained in the Prospectus and Key Investor Information Documents (KIIDs). Openwork Wealth Services Limited and Omnis Investments Limited are both authorised and regulated by the Financial Conduct Authority, 12 Endeavour Square, London E20 1JN and the Registered Office for both companies is: Washington House, Lydiard Fields, Swindon, Wiltshire, SN5 8UB. Past performance is not a guide to future performance. The value of an investment and any income from it can fall as well as rise as a result of market and currency fluctuations. You may not get back the amount you originally invested.

